How to Buy and Pick up Your JR Kyushu Rail Pass


Customers who have not booked one beforehand can still purchase a JR Kyushu Rail Pass after arriving in Japan.



Stations where you can buy the JR Kyushu Rail Pass

Hakata, Kokura, Mojikō, Saga, Nagasaki, Sasebo, Kumamoto, Oita, Beppu, Miyazaki, Miyazaki Airport, and Kagoshima-chuo stations






Complete the application form.

Please fill in the requested information, including the type of Rail Pass you wish to purchase and the date on which you wish to start using it.



Once you have finished filling in the application form, present it at the ticket office along with your passport.



Check the details of your purchase with the staff member at the ticket office.



Once you have checked there are no errors in the details of your purchase,you can take your tickets.

Your purchase is now complete.


You can only pick up the JR Kyushu Rail Pass at designated JR Kyushu ticket offices.






Please ensure you have ready the reservation vouchers issued for all the members of your group at the time of booking, along with their passports.


*Please note that you will be unable to buy a Rail Pass unless you show your passport.





If you purchased a voucher for a JR Kyushu Rail Pass or booked reserved seat tickets for trains through the JR KYUSHU RAIL PASS Online Booking site, please also present the credit card you used to purchase them, along with your reservation vouchers.

*Please note that you will be unable to pick up your tickets if you do not have this credit card with you.



Check the details of your purchase with the staff member at the ticket office.



Once you have checked there are no errors in the details of your purchase, you can take your tickets.

Your purchase is now complete.

HAVE A NICE TRIP!

