YUFUIN NO MORI

• • • All "YUFUIN NO MORI" in operation

· · · Operation only "YUFUIN NO MORI" No. 1, 2, 5, 6

| | | 2021 | Nove | mber | | |
|-----|-----|------|------|------|-----|-----|
| Sun | Mon | Tue | Wed | Thu | Fri | Sat |
| | 1 | 2 | 3 | 4 | 5 | 6 |
| 7 | 8 | 9 | 10 | 11 | 12 | 13 |
| 14 | 15 | 16 | 17 | 18 | 19 | 20 |
| 21 | 22 | 23 | 24 | 25 | 26 | 27 |
| 28 | 29 | 30 | | | | |

| | | 2021 | Dece | mber | | |
|-----|-----|------|------|------|-----|-----|
| Sun | Mon | Tue | Wed | Thu | Fri | Sat |
| | | | 1 | 2 | 3 | 4 |
| 5 | 6 | 7 | 8 | 9 | 10 | 11 |
| 12 | 13 | 14 | 15 | 16 | 17 | 18 |
| 19 | 20 | 21 | 22 | 23 | 24 | 25 |
| 26 | 27 | 28 | 29 | 30 | 31 | |

2022 January

Fri Sat

7 8

Mon Tue Wed Thu

Sun

2 3 4 5 6

9 10 11 12 13 14 15

16 17 18 19 20 21 22

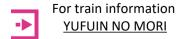
23 24 25 26 27 28 29

30 31

| C | Maria | Τ | Wed | Thu | E.J | C - 1 |
|-----|-------|-----|-----|-----|-----|-------|
| Sun | ivion | Tue | wea | Inu | Fri | Sat |
| | | 1 | 2 | 3 | 4 | 5 |
| 6 | 7 | 8 | 9 | 10 | 11 | 12 |
| 13 | 14 | 15 | 16 | 17 | 18 | 19 |
| 20 | 21 | 22 | 23 | 24 | 25 | 26 |
| 27 | 28 | | | | | |

2022 February

- We will inform you of the operation days after March 2022 as soon as they are decided.
- The operation days are subject to change. Please ask the station staff for details.
- The information provided is as of October 15, 2021.



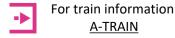
A-TRAIN

| | | 2021 | Octo | ober | | | | | 2021 | Nove | mber | | | | | 2021 | Dece | mber | | |
|-----|-----|------|------|------|-----|-----|-----|-----|------|------|------|-----|-----|-----|-----|------|------|------|-----|-----|
| Sun | Mon | Tue | Wed | Thu | Fri | Sat | Sun | Mon | Tue | Wed | Thu | Fri | Sat | Sun | Mon | Tue | Wed | Thu | Fri | Sat |
| | | | | | 1 | 2 | | 1 | 2 | 3 | 4 | 5 | 6 | | | | 1 | 2 | 3 | 4 |
| 3 | 4 | 5 | 6 | 7 | 8 | 9 | 7 | 8 | 9 | 10 | 11 | 12 | 13 | 5 | 6 | 7 | 8 | 9 | 10 | 11 |
| 10 | 11 | 12 | 13 | 14 | 15 | 16 | 14 | 15 | 16 | 17 | 18 | 19 | 20 | 12 | 13 | 14 | 15 | 16 | 17 | 18 |
| 17 | 18 | 19 | 20 | 21 | 22 | 23 | 21 | 22 | 23 | 24 | 25 | 26 | 27 | 19 | 20 | 21 | 22 | 23 | 24 | 25 |
| 24 | 25 | 26 | 27 | 28 | 29 | 30 | 28 | 29 | 30 | | | | | 26 | 27 | 28 | 29 | 30 | 31 | |
| 31 | | | | | | | | | | | | | | | | | | | | |
| | | | | | | | | | | | | | | | | | | | | |
| | | 2022 | Jani | uary | | | | | 2022 | Febr | uary | | | | | | | | | |
| Sun | Mon | Tue | Wed | Thu | Fri | Sat | Sun | Mon | Tue | Wed | Thu | Fri | Sat | | | | | | | |
| | | | | | | 1 | | | 1 | 2 | 3 | 4 | 5 | | | | | | | |
| 2 | 3 | 4 | 5 | 6 | 7 | 8 | 6 | 7 | 8 | 9 | 10 | 11 | 12 | | | | | | | |
| 9 | 10 | 11 | 12 | 13 | 14 | 15 | 13 | 14 | 15 | 16 | 17 | 18 | 19 | | | | | | | |
| 16 | 17 | 18 | 19 | 20 | 21 | 22 | 20 | 21 | 22 | 23 | 24 | 25 | 26 | | | | | | | |
| 23 | 24 | 25 | 26 | 27 | 28 | 29 | 27 | 28 | | | | | | | | | | | | |
| 30 | 31 | | | | | | | | | | | | | | | | | | | |

 \cdot · · All "A-TRAIN" in operation

 \cdot We will inform you of the operation days after March 2022 as soon as they are decided.

- $\boldsymbol{\cdot}$ The operation days are subject to change. Please ask the station staff for details.
- The information provided is as of October 15, 2021.



KAWASEMI YAMASEMI • ISABURO / SHINPEI

*Due to the heavy rain in July 2020, KAWASEMI YAMASEMI and ISABURO / SHINPEI are connected and operating ______in a different section from the original.

Timetable

| Hakata→Mojiko | | | | | | | |
|------------------------------------|--------------|--------------|--------------|----------------|--------------|--------------|--------------|
| Train | Hakata Lv | Kashii Lv | Orio Lv | Kurosaki Lv | Kokura Lv | Moji Lv | Mojiko Ar |
| KAWASEMI YAMASEMI 92 SHINPEI 92 | 10:39 | 10:50 | 11:39 | 11:45 | 12:01 | 12:09 | 12:16 |
| Mojiko→Hakata | | | | | | | |
| Train | Mojiko Lv | Moji Lv | Kokura Lv | Kurosaki Lv | Orio Lv | Kashii Lv | Hakata Ar |
| | | | | | | | |

Train Configuration



Operation schedule

Sun

3 10

17

24

31

· · · "KAWASEMI YAMASEMI · ISABURO/SHINPEI" in operation

| | 2021 | Octo | ober | | | | | 2021 | Nove | mber | | |
|-----|------|------|------|-----|-----|-----|-----|------|------|------|-----|-----|
| Mon | Tue | Wed | Thu | Fri | Sat | Sun | Mon | Tue | Wed | Thu | Fri | Sat |
| | | | | 1 | 2 | | 1 | 2 | 3 | 4 | 5 | 6 |
| 4 | 5 | 6 | 7 | 8 | 9 | 7 | 8 | 9 | 10 | 11 | 12 | 13 |
| 11 | 12 | 13 | 14 | 15 | 16 | 14 | 15 | 16 | 17 | 18 | 19 | 20 |
| 18 | 19 | 20 | 21 | 22 | 23 | 21 | 22 | 23 | 24 | 25 | 26 | 27 |
| 25 | 26 | 27 | 28 | 29 | 30 | 28 | 29 | 30 | | | | |
| | | | | | | | | | | | | |

| | | 2021 | Dece | mber | | |
|-----|-----|------|------|------|-----|-----|
| Sun | Mon | Tue | Wed | Thu | Fri | Sat |
| | | | 1 | 2 | 3 | 4 |
| 5 | 6 | 7 | 8 | 9 | 10 | 11 |
| 12 | 13 | 14 | 15 | 16 | 17 | 18 |

23 24

19

26 27 28 29 30 31

20 21 22

25

| | | 2022 | Janı | January | | | | | 2022 | Febr | uary | | |
|-----|-----|------|------|---------|-----|-----|-----|-----|------|------|------|-----|-----|
| Sun | Mon | Tue | Wed | Thu | Fri | Sat | Sun | Mon | Tue | Wed | Thu | Fri | Sat |
| | | | | | | 1 | | | 1 | 2 | 3 | 4 | 5 |
| 2 | 3 | 4 | 5 | 6 | 7 | 8 | 6 | 7 | 8 | 9 | 10 | 11 | 12 |
| 9 | 10 | 11 | 12 | 13 | 14 | 15 | 13 | 14 | 15 | 16 | 17 | 18 | 19 |
| 16 | 17 | 18 | 19 | 20 | 21 | 22 | 20 | 21 | 22 | 23 | 24 | 25 | 26 |
| 23 | 24 | 25 | 26 | 27 | 28 | 29 | 27 | 28 | | | | | |
| 30 | 31 | | | | | | | | | | | | |

• We will inform you of the operation days after March 2022 as soon as they are decided.

- \cdot The operation days are subject to change. Please ask the station staff for details.
- The information provided is as of October 15, 2021.

For train information

KAWASEMI YAMASEMI

<u>ISABURO / SHINPEI</u>

ASO BOY!

| | | 2021 | Octo | ober | | | | | 2021 | Nove | mber | | | | | 2021 | Dece | mber | | |
|-----|-----|------|------|------|-----|-----|-----|-----|------|------|------|-----|-----|-----|-----|------|------|------|-----|-----|
| Sun | Mon | Tue | Wed | Thu | Fri | Sat | Sun | Mon | Tue | Wed | Thu | Fri | Sat | Sun | Mon | Tue | Wed | Thu | Fri | Sat |
| | | | | | 1 | 2 | | 1 | 2 | 3 | 4 | 5 | 6 | | | | 1 | 2 | 3 | 4 |
| 3 | 4 | 5 | 6 | 7 | 8 | 9 | 7 | 8 | 9 | 10 | 11 | 12 | 13 | 5 | 6 | 7 | 8 | 9 | 10 | 11 |
| 10 | 11 | 12 | 13 | 14 | 15 | 16 | 14 | 15 | 16 | 17 | 18 | 19 | 20 | 12 | 13 | 14 | 15 | 16 | 17 | 18 |
| 17 | 18 | 19 | 20 | 21 | 22 | 23 | 21 | 22 | 23 | 24 | 25 | 26 | 27 | 19 | 20 | 21 | 22 | 23 | 24 | 25 |
| 24 | 25 | 26 | 27 | 28 | 29 | 30 | 28 | 29 | 30 | | | | | 26 | 27 | 28 | 29 | 30 | 31 | |
| 31 | | | | | | | | | | | | | | | | | | | | |
| | | | | | | | | | | | | | | | | | | | | |
| | | 2022 | Janı | uary | | | | | 2022 | Febr | uary | | | | | | | | | |

 \cdot · · "ASO BOY!" in operation

| | | 2022 | Janı | January | | | | | | 2022 | Febr | uary | | |
|-----|-----|------|------|---------|-----|-----|--|-----|-----|------|------|------|-----|-----|
| Sun | Mon | Tue | Wed | Thu | Fri | Sat | | Sun | Mon | Tue | Wed | Thu | Fri | Sat |
| | | | | | | 1 | | | | 1 | 2 | 3 | 4 | 5 |
| 2 | 3 | 4 | 5 | 6 | 7 | 8 | | 6 | 7 | 8 | 9 | 10 | 11 | 12 |
| 9 | 10 | 11 | 12 | 13 | 14 | 15 | | 13 | 14 | 15 | 16 | 17 | 18 | 19 |
| 16 | 17 | 18 | 19 | 20 | 21 | 22 | | 20 | 21 | 22 | 23 | 24 | 25 | 26 |
| 23 | 24 | 25 | 26 | 27 | 28 | 29 | | 27 | 28 | | | | | |
| 30 | 31 | | | | | | | | | | | | | |

• We will inform you of the operation days after March 2022 as soon as they are decided.

- The operation days are subject to change. Please ask the station staff for details.
- The information provided is as of October 15, 2021.



For train information <u>ASO BOY!</u>

IBUSUKI NO TAMATEBAKO

· · · "IBUSUKI NO TAMATEBAKO" in operation

2021 October Sun Mon Tue Wed Thu Fri Sat

| | | 2021 | Nove | mber | | |
|-----|-----|------|------|------|-----|-----|
| Sun | Mon | Tue | Wed | Thu | Fri | Sat |
| | 1 | 2 | 3 | 4 | 5 | 6 |
| 7 | 8 | 9 | 10 | 11 | 12 | 13 |
| 14 | 15 | 16 | 17 | 18 | 19 | 20 |
| 21 | 22 | 23 | 24 | 25 | 26 | 27 |
| 28 | 29 | 30 | | | | |

2021 December

| Sun | Mon | Tue | Wed | Thu | Fri | Sat |
|-----|-----|-----|-----|-----|-----|-----|
| | | | 1 | 2 | 3 | 4 |
| 5 | 6 | 7 | 8 | 9 | 10 | 11 |
| 12 | 13 | 14 | 15 | 16 | 17 | 18 |
| 19 | 20 | 21 | 22 | 23 | 24 | 25 |
| 26 | 27 | 28 | 29 | 30 | 31 | |

| | | 2022 | Janı | uary | | |
|-----|-----|------|------|------|-----|-----|
| Sun | Mon | Tue | Wed | Thu | Fri | Sat |
| | | | | | | 1 |
| 2 | 3 | 4 | 5 | 6 | 7 | 8 |
| 9 | 10 | 11 | 12 | 13 | 14 | 15 |
| 16 | 17 | 18 | 19 | 20 | 21 | 22 |
| 23 | 24 | 25 | 26 | 27 | 28 | 29 |
| 30 | 31 | | | | | |

| | | 2022 | Febr | uary | | |
|-----|-----|------|------|------|-----|-----|
| Sun | Mon | Tue | Wed | Thu | Fri | Sat |
| | | 1 | 2 | 3 | 4 | 5 |
| 6 | 7 | 8 | 9 | 10 | 11 | 12 |
| 13 | 14 | 15 | 16 | 17 | 18 | 19 |
| 20 | 21 | 22 | 23 | 24 | 25 | 26 |
| 27 | 28 | | | | | |

- \cdot We will inform you of the operation days after March 2022 as soon as they are decided.
- The operation days are subject to change. Please ask the station staff for details.
- The information provided is as of October 15, 2021.



For train information IBUSUKI NO TAMATEBAKO

SL HITOYOSHI

*Due to the heavy rain in July 2020, SL HITOYOSHI is operating in a different section from the original.

> Timetable

KUMAMOTO→TOSU

| Train | Kumamoto | Tamana | Omuta | Kurume | Tosu |
|----------------------------------|----------|--------|-------|--------|-------|
| | Lv | Lv | Lv | Lv | Ar |
| SL HITOYOSHI (bound for Tosu) | 10:50 | 11:41 | 12:15 | 13:13 | 13:24 |

TOSU→KUMAMOTO


| Train | Tosu | Kurume | Omuta | Tamana | Kumamoto |
|--------------------------------------|-------|--------|-------|--------|----------|
| | Lv | Lv | Lv | Lv | Ar |
| SL HITOYOSHI (bound for Kumamoto) | 15:27 | 15:39 | 16:37 | 17:11 | 17:53 |

> Train Configuration



Operation schedule

••• "SL HITOYOSHI" in operation



• We will inform you of the operation days after March 2022 as soon as they are decided.

- The operation days are subject to change. Please ask the station staff for details.
- The information provided is as of October 15, 2021.



For train information <u>SL HITOYOSHI</u>

UMISACHI YAMASACHI

Umisachi Yamasachi has been suspended for the time being due to the interruption of some sections of the Nichinan Line. We will inform you when the operation will be resumed as soon as it is decided.

- \cdot We will inform you of the operation days after March 2022 as soon as they are decided.
- The operation days are subject to change. Please ask the station staff for details.
- The information provided is as of October 15, 2021.



For train information UMISACHI YAMASACHI